### Highlights

#### Digital Contact Tracing Service: An improved decentralized design for privacy and effectiveness

ContacTUM consortium, ITO consortium\*

- Private set intersection cardinality for improved privacy
- Second order tracing of contact persons

<sup>\*</sup>The list of the authors is at the end of the document.

# Digital Contact Tracing Service: An improved decentralized design for privacy and effectiveness

ContacTUM consortium, ITO consortium\*

#### Abstract

We propose a decentralized digital contact tracing service that preserves the users' privacy by design while complying to the highest security standards. Our approach is based on Bluetooth and measures actual encounters of people, the contact time period, and estimates the proximity of the contact. We trace the users' contacts and the possible spread of infectious diseases while preventing location tracking of users, protecting their data and identity. We verify and improve the impact of tracking based on epidemiological models. We compare a centralized and decentralized approach on a legal perspective and find a decentralized approach preferable considering proportionality and data minimization.

*Keywords:* 

#### 1. Introduction

The current COVID-19 pandemic poses challenges to our society on a scale unheard of in recent times. While the direct consequences of the pandemic are felt in healthcare and medical sectors, the quarantining and isolation measures required to slow the outbreak have a major impact on the psychological and economic welfare of people. One measure that has been applied in a digital and analogue manner is the tracing of contacts. State authorities resorted to this measure in order to find out about new infectious persons and prevent further spreading of the disease by quarantining them. Many of the analogue solutions are problematic because state authorities might not have the capacity to question and pursue contacts and

<sup>\*</sup>The list of the authors is at the end of the document.

when they do, they touch upon the privacy of citizens. A first wave of governmental apps have been criticized on the basis that they could be used for surveilling citizens. As a reaction, more privacy friendly approaches have been proposed. The experiences with existing apps have shown that potential loopholes are exploited even by citizens in order to identify infected persons and e.g. shame them on social media [1, 2]. Hence, the issue arose whether there is an effective digital solution that also takes into account ethical, legal, and societal concerns. Therefore, our concept puts forward ideas to improve the decentralised concept.

Our current proposal aims at fighting infectious diseases in an effective manner while safeguarding and realizing the citizens' rights, freedoms and legitimate interests. We focus on privacy and IT-security concerns. In the spirit of a privacy by design solution, we incorporated legal principles and requirements into the very design of our solution. While our first point of reference was the European Union's General Data Protection Regulation (GDPR) 2016/679, there exist similar and equivalent principles and requirements in many legal orders, including the Council of Europe's Convention 108. These include:

- lawfulness, fairness and transparency (Art. 5 Sec. 1 Subsec a. GDPR)
- purpose limitation: data shall be "collected for specified, explicit and legitimate purposes and not further processed in a manner that is incompatible with those purposes" (Art. 5 Sec. 1 Subsec b. GDPR)
- data minimization: data shall be "adequate, relevant and limited to what is necessary in relation to the purposes for which they are processed" (Art. 5 Sec. 1 Subsec c. GDPR)
- accuracy: data shall be "accurate and, where necessary, kept up to date; every reasonable step must be taken to ensure that personal data that are inaccurate, having regard to the purposes for which they are processed, are erased or rectified without delay" (Art. 5 Sec. 1 Subsec d. GDPR)
- storage limitation: data shall be "kept in a form which permits identification of data subjects for no longer than is necessary for the purposes for which the personal data are processed" (Art. 5 Sec. 1 Subsec e. GDPR)

• integrity and confidentiality: "processed in a manner that ensures appropriate security of the personal data, including protection against unauthorised or unlawful processing and against accidental loss, destruction or damage, using appropriate technical or organisational measures" (Art. 5 Sec. 1 Subsec f. GDPR)

While the concept laid out here addresses many principles and requirements, its actual implementation will contain further technical and organizational measures in order to mitigate risks and further issues. This is particularly true for data subjects rights like the right to rectification and the right to erasure. A further development of the application will also have to look into other issues like inclusion, fairness, transparency and effective governance of the application.

We present a secure solution for a digital contact tracing service (DCTS) that protects the users' privacy, identity and personal data from attackers. Encounters, their proximity, and duration are required in order to properly track contacts of people and infection chains. We propose the use of Bluetooth, a short range wireless communication protocol, as a means to measure these quantities. Bluetooth detects only real encounters and works indoors as well as outdoors (e.g. underground in subways or in buildings), where location (e.g. by GPS) and mobile network data is not reliable anymore. Bluetooth is a technology standard available on every mobile phone and thus provides the ideal global instrument to register encounters on local devices. We present the general concept of DCTS in Section 2, the technical details and implementation aspects in Section 3, and consider possible attack scenarios in Section 4. We cover related work in Section 5, and provide a legal perspective in Section 6 and conclude in Section 7.

#### 2. Digital contact tracing via a Bluetooth app – Concept

In this section, we outline the general concept of DCTS. Details for the technical implementation are covered in Section 3.

We propose a mobile Bluetooth application (app) to introduce DCTS in the society. Our proposed app permits the registration of relative encounters while preserving the privacy of its users by design. The concept is based on the following principle: Each mobile phone equipped with the DCTS app advertises temporary contact numbers (TCNs) to other phones. At the same time, it records and stores the TCNs advertised by other phones. Phones continuously advertise their random TCNs and store the observed random TCNs of neighboring devices, while users can simply follow their daily routine activities (such as office, school, theater, etc.). In case users are infected, they can agree to an upload of their advertised TCNs to a server after approval from medical authorities. Every app user continuously checks the server and gets information on the TCNs related to people tested positive for the virus. A matching operation done on the user's device reveals them to the user only if a potentially infectious contact has happened. In this way, each user is informed about potential infectious contact without revealing so to another party. The identity of the infectious person and their social graph remains protected.

#### 2.1. Generation and advertising of random TCNs

The user installs the DCTS app. The app activates Bluetooth and generates a key, which it uses to generate a random TCN. The phone then proceeds to advertise the random TCN via Bluetooth, such that other devices in the vicinity of the user can see the TCN. This TCN is updated after a certain time in order to minimize re-identification of the user. The app stores the advertised TCNs for a period of two or three weeks, depending on what is sensible for the infectious period of the virus. The key for TCN generation is updated every day and is stored on the phone. This ensures that key compromising can not deanonymize users' past movements.

#### 2.2. Scanning and storing TCNs of neighboring phones

In parallel to the advertising operation, the Bluetooth activated on the device continuously scans for other devices in its vicinity. When neighboring devices are detected, the app stores the observed TCNs, the time, and signal strength on the phone. The period of exposure can be calculated using the saved timestamps and the proximity can be evaluated based on the received signal strength. We only store encountered TCNs for a time period of two or three weeks. We show a sketch of the TCN exchange between different phones in Fig. 1.

#### 2.3. Uploading TCNs to the server

If a user is tested positive for the virus, the patient is encouraged by medical authorities to provide the TCNs advertised over a period of two or three weeks. The patient is informed about how their identity is protected,

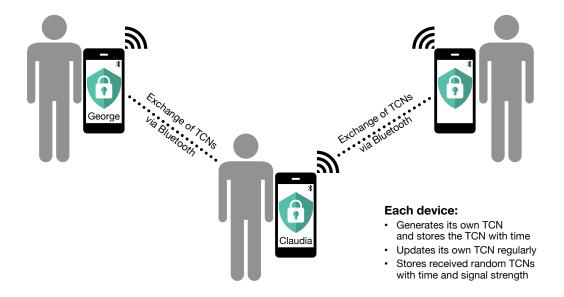


Figure 1: Phones in each others' vicinity exchange their random TCNs via Bluetooth. All TCNs are updated after a certain time period.

including the description of the risk of identification via possible attacks (see Section 4.1). If the patient agrees, their advertised TCNs are uploaded to a server where they are verified and encrypted before being made available.

#### • Scenario 1: Patient uploads advertised TCNs and keys

The patient gets the permission by a medical authority to upload the generated TCNs, and keys to a server. This permission can be granted in various ways (see Section 3). The patient then proceeds to upload the keys. The server regenerates and verifies the patient's TCNs with the provided keys. This verification prevents impersonation of other users. The server deletes the keys after the verification. This scenario is shown in Fig. 2.

The patient provides the keys used for TCN generation to the medical personnel, e.g. by showing a QR code with the keys to an authorized person. The medical personnel then verifies the TCNs by regenerating them and uploads the TCNs to the server following an authentication procedure (e.g. username and password of medical authority). The medical personnel deletes the keys after the upload.

Scenario 2 ensures the user's anonymity towards the server and does not

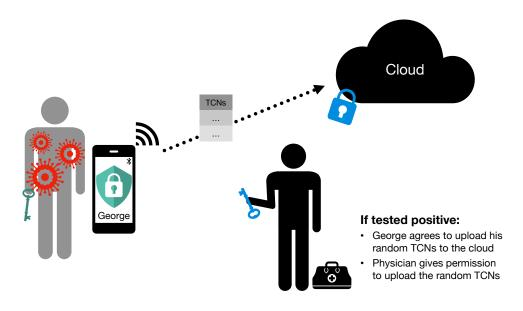


Figure 2: Scenario 1: When a user receives a positive test result, they get the permission to upload their random TCNs from the past two or three weeks to the server.

require to use mobile data or WiFi. The app generates a new key for future TCN generation after the upload.

#### 2.4. Collecting TCNs on the server

The server collects newly uploaded TCNs for a predefined period of time, e.g. one hour, and shuffles their order to avoid the association of several TCNs to a single user. Then, the server stores the shuffled batch of TCNs to its main database. This enables users' apps to check whether they were in contact with the patient. TCNs are only stored for two/three weeks and are then automatically deleted.

## 2.5. Discovering potentially infectious contacts and slowing down the pandemic

Users in their daily life have the app working on their devices. In parallel to the continued advertisement of TCNs, the app checks regularly, e.g., once per hour, for new TCNs on the server. If new TCNs are present, the app retrieves information about them from the server. The patients' TCNs are then matched against the encountered TCNs registered on the device of the user during a period of two/three weeks. This matching is done on the user's

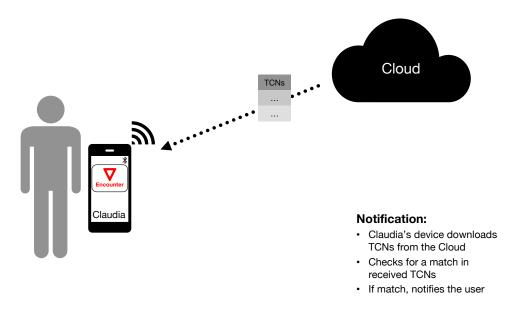


Figure 3: Every device can check its recorded TCNs against the reported TCNs on the server. If a device finds a match, it notifies the user.

phone. If the app detects a match, the user receives a notification that a potentially infectious encounter has been detected (Fig. 3).

This notification includes recommended actions, such as self-quarantining and calling a number or visiting a website with contact details for medical authorities. The notified user can also be asked to proceed and provide his/her TCNs to allow a recursive tracing. We recommend consulting psychologists about the exact wording and information of this notification in order to achieve the desired effect. We present two approaches on how to detect encounters in the following.

#### 2.5.1. Direct download of TCNs

In order to check whether the user has been in contact with an infected person, they download all unchecked TCNs stored on the server and check for matches within their own list of observed TCNs. When encountering matches, the app can perform a risk assessment based on exposure time period and proximity. The risk assessment can be included in the notification. This approach is vulnerable to an attack described in Section 4.1. A possible solution for this vulnerability is described in the following section.

#### 2.5.2. Checking for overlap of scanned TCNs and infected TCNs

The previous scenario is vulnerable to the attack scenario described in Section 4.1. An attacker can put a device with the app together with a video camera at a public place, record the broadcasted TCNs and can later check for infected TCNs on the server. If the attacker has recorded an infected person, they can potentially assign infected TCNs to people on the camera. In order to avoid this attack, we can check for the number of TCNs that are both in our set of encountered TCNs and in the set of infected TCNs. An algorithm determining the private set intersection cardinality with low communication cost (see for example [3]) is a valuable strategy in order to discover the exposure to infectious contacts without risking the identification of the patient (details are described in Section 3.6).

If intersection cardinality is used, the risk assessment can still be done by e.g. introducing three categories: high exposure, medium exposure, and low exposure. The encountered TCNs are sorted into these categories, depending on the contact period and the proximity. Then the number of overlapping TCNs in each category can be checked, which provides a measure for user exposure.

#### 2.6. Second order contact tracing: tracing contacts of traced contacts

Several studies have confirmed that COVTID-19 is infectious before people develop symptoms [4, 5]. This leads to a spread of the virus before people get diagnosed and can isolate.

For example, person A gets infected. Before developing symptoms, person A infects person B. Person A still shows no symptoms and B continues living normally and infects person C. Now A develops symptoms. After A got the diagnosis, person B is notified, but person C is still oblivious. Thus, it is possible for the virus to spread much faster than direct contacts can be traced. In [6], it is shown that infection chains can only be stopped if indirect contacts are traced as well.

We enable person B to upload their TCNs to the server as soon as B gets the notification of having been exposed. If B uploads their TCNs, person C gets a notification before infecting anybody else. For more details see Section 3.7.

#### 3. Technical details

We explain the details of implementation and protocols in this section. A more general overview of the concept is provided in Section 2.

#### 3.1. Link Layer Operation

Our proposed approach uses Bluetooth Low Energy (BLE) for detecting devices in range. The procedure using which two wireless devices establish a first contact in a wireless network is called neighbor discovery. In BLE, devices periodically broadcast packets with an interval  $T_a$  for neighbor discovery. For reducing the probability that multiple consecutive packets of different devices are sent at the same point in time and hence collide, a random delay between 0 and 10 ms is added to each instance of  $T_a$ . In addition, devices listen to the channel for a time window of length  $d_s$  every  $T_s$  timeunits. A device has successfully discovered another one, once a beacon from the opposite device coincides with one of its reception windows.

We have estimated the performance when two smartphones discover each other (cf. [7] for details). The choices of  $T_a$ ,  $T_s$  and  $d_s$  supported by the Android operating system are not officially documented. We have therefore looked them up in the source code of the Android operating system. Due to scheduling conflicts, the values actually used could differ during runtime. We nevertheless found that for certain configurations, the latency measured from the point in time at which two devices come into range until discovery is successful is below 5 s during normal operation, i.e., when no scheduling conflicts occur. Such latencies are practical for contact tracing. We also found that continuous contact tracing has no significant impact on the smartphone battery runtime. We expect that the battery is drained by no more than 5%by contact tracing, while the energy demand is even significantly below that in most cases. Finally, we investigated the behavior in crowded situations, where a large number of devices are in range of reception. Here, the packets from multiple devices could potentially collide. We found that even in situations with 100 devices being close to each other, the probability that all devices discover each other successfully within 10 s is close to 100 %.

In our approach, we chose the most beneficial parameters for BLE based on this evaluation. We thereby ensure that contact tracing is carried out with the highest possible reliability and the lowest possible energy consumption.

Distance estimation is done by evaluating the received signal strength indicator (RSSI) provided for each received packet. This estimation is known

to be error-prone. In our approach, we eliminate as many sources of error as possible, while classifying a contact as significant by jointly considering the RSSI and contact duration. This reduces the rate of false positives and negatives.

#### 3.2. Generating TCNs and advertising

Our approach is similar to the contact tracing suggested by Apple and Google[8] in this aspect. We suggest modifying their approach by using a completely random daily key (rdKey) everyday to ensure forward secrecy. In the original approach, a leak of the private key allows an attacker to reproduce all past and future daily tracing keys.

From [8] the pseudo random TCN (prTCN) generation looks as follows:

$$prTCN \leftarrow \text{Truncate}(\text{HMAC}(rdKey, \text{UTF8}(\text{"CT-RPI"})||TIN)), 16), \quad (1)$$

where, TIN is the time interval number, the n-th 10 minute of the day (e.g. 0:22 would be in the second time interval, thus TIN = 2). This time interval number prevents rebroadcasting the TCNs of other users in other time intervals.

Bluetooth also advertises the MAC-address of the device. According to our observations, this address changes after a certain time and is also changed when Bluetooth is activated. We were able to observe this behaviour in our tests on Android 8 and 9 as well as iOS 12. We stop and restart advertising immediately when updating the TCN, such that the advertised MAC-addresses change at the same time as the TCNs. This prevents any malicious association of a MAC-address to several TCNs. These changing TCNs keep the user anonymous and complicate tracking.

The DCTS app stores the keys and the generated TCNs in a database (e.g., SQLite encrypted with SQLCipher [9]) that is physically present on the device.

The maximal length of advertising data for Bluetooth is 31 byte (for Bluetooth 4.x). The advertisement includes a service universally unique identifier (UUID) of 16 bit. This UUID identifies the advertisement as a DCTS advertisement to other devices. The pseudo random TCNs are then advertised as additional data with a size of 16 bytes.

Another method for random TCN generation is presented in [10]. Their described technique is similar and we are currently evaluating which approach is the most secure and privacy preserving and offers the most protection to the user.

#### 3.3. Scanning and storing of encountered TCNs

The app registers only DCTS-advertisements of devices in the vicinity, using a filter for the service UUID in the Bluetooth scans. Simultaneously, the app advertises the user's TCNs with a size of 16 byte. For Android, advertised TCNs can be read out by the scan-callback and saved into the SQLite database. When a pseudo random TCN is seen, the app calculates a contactEventTCN (ceTCN):

$$ceTCN \leftarrow SHA256(receivedTCN||ISO-Date(today)||TIN),$$
 (2)

where TIN is the time interval number of the contact time.

Additionally, the app saves the contact time and the received signal strength indicator (RSSI) of the advertisement. The proximity can be estimated using the RSSI. The contact time period can be calculated if a TCN is registered several times. Both time period and proximity can then be combined to a degree of exposure to the virus.

We note here that RSSI is a relative quantity and can differ for different chips. A possibility to calibrate RSSI could be to evaluate the range of RSSI within the first days of taking data. Within these days the user most probably has had close and distant encounters with people. This reveals an estimate of the highest and lowest range of RSSI. We could then estimate the proximity with RSSI calibrated on its maximal and minimal value. However, RSSI also depends on many factors, such as for example the orientation of the devices' antennas, whether the line-of-sight is obstructed, potentially humidity, and the channel on which a packet is sent. We will rule out these errors whenever possible. The remaining error then impacts the required contact time. If e.g. the estimated distance is lower than the actual distance, the devices would need to be longer in their vicinity in order to count as relevant contact.

#### 3.4. Uploading of pseudoRandomTCNs

Only medical personnel have access or can grant access to the server to perform the upload. This minimises the misuse of reported TCNs of patients who are tested positive for the virus. The app offers an interface allowing medical personnel to either upload data to the server or to grant access to the server.

In order to ensure correct use of the app, a short instruction or training for the use of the app needs to be provided. Also, we need to identify medical personnel in order to provide them with credentials for the server upload. This can be done by either contacting test centers directly or by getting the relevant contacts from the health office, to which the infected individuals are reported to. Doctors and institutions authorized to report people as infected can then be contacted and provided with the credentials and the instruction for the use of this app.

#### 3.4.1. User uploads data

Patients are asked to upload their pseudo random TCNs after consultation with the medical personnel. The permission is provided via a token or an access code or a TAN at the doctor's office or the test center. A QR code or a TAN are provided by the doctor to the patient. Alternatively, the access code or TAN is provided via letter together with the test result (for recursive tracing). The code or TAN is then only valid for a single use for a restricted period of time. Inserting the TAN or scanning the QR code triggers the upload of the keys used for generating the random TCNs for the past two/three weeks. An IP anonymization protocol such as TOR [11] can be used to avoid revealing the patient's IP-address to the server during the upload of the TCNs. Once the keys are on the server, the server then verifies the TCNs by regenerating them with the keys for each day and all possible time interval numbers. The server then calculates for each pseudoRandomTCN the corresponding contactEventTCN (see Eq. (2)) with the respective time interval number and date. After TCN verification, the server deletes the keys. This verification ensures that patients can not simply upload observed TCNs of other people to mark them as infected.

If the user does not have access to WiFi, the upload of the TCNs can be done in the test center or doctor's office or over mobile data.

#### 3.4.2. Medical personnel uploads data

The user hands their keys to the doctor providing a QR code. The medical personnel receives the keys via the DCTS app and regenerates the user's pseudoRandomTCNs with the fixed time interval numbers. The pseudoRandomTCNs are then hashed together with their respective time interval numbers and date (as shown in Eq. (2)) to generate the contactEventTCNs. The medical authority then proceed to upload the user's TCNs to the server using their credentials to access the server.

#### 3.5. Server

The server collects all verified TCNs for a short period of time, for example one hour. The collected TCNs get sorted or shuffled and saved into a

database (for example as SQLite database encrypted using SQLCipher [9]). For the private set intersection cardinality protocol, the server computes  $BF(Enc_{pk_S}(TCN_S))$  for all shuffled TCNs (see Section 3.6). The server allows the DCTS users to download the database (or the bloom filter) of the encrypted TCNs.

These hourly releases assure that a set of TCNs cannot be linked to one person, because the TCNs of several people are combined and their order is changed by either shuffling or sorting. Sorting the TCNs makes sense if the user directly downloads the TCNs, such that they can do a binary search for their contactEventTCNs. The user can then do hourly queries to get timely notifications in case of a contact. If the user queries the server more sporadically, they get the newly added data since their last query.

#### 3.6. Private set intersection cardinality

To prevent attacks that might identify the patients, the DCTS app can use private set intersection cardinality to determine the number of infectious contacts. Several possible methods to determine the private set intersection cardinality exist, for example [12] or the protocol described in [3]. We have not yet decided which specific protocol to use, but we present the working principle of the latter protocol.

The server S has a set of infected TCNs  $(TCN_S)$ , and the user U has a set of encountered contactEventTCNs  $(TCN_U)$ . Both user and server have locally a set of public and secret keys (user:  $pk_U$ ,  $sk_U$ ; server:  $pk_S$ ,  $sk_S$ ). The user now shuffles their  $TCN_U$  and encrypts them  $(Enc_{pk_U}(TCN_U))$ . They then send  $Enc_{pk_U}(TCN_U)$  to the server. The server also shuffles and encrypts  $Enc_{pk_U}(TCN_U)$ , such that the server sends  $Enc_{pk_S}(Enc_{pk_U}(TCN_U))$  back to the user. We use a commutative encryption scheme, such that  $Enc_{pk_A}(Enc_{pk_B}(data)) = Enc_{pk_B}(Enc_{pk_A}(data))$ . The user now decrypts  $Enc_{pk_S}(Enc_{pk_U}(TCN_U))$  and gets  $Enc_{pk_S}(TCN_U)$ . A commutative encryption scheme is for example Pohlig-Hellmann [13] or SRA [14].

On the server side, the server encrypts its  $TCN_S$  and applies a bloom filter (BF) on  $Enc_{pk_S}(TCN_S)$ . This step can be precomputed for all uploaded TCNs. The server then sends  $BF(Enc_{pk_S}(TCN_S))$  to the user. The user also applies a bloom filter on  $Enc_{pk_S}(TCN_U)$  for each of their encountered TCNs. Eventually, the user then checks whether  $BF(Enc_{pk_S}(TCN_U))$  occurs in  $BF(Enc_{pk_S}(TCN_S))$  for each of their encountered TCNs. The steps of the protocol are displayed in Fig. 4.




Figure 4: Scheme of the private set intersection cardinality algorithm described in [3]. With this protocol users determine how many of their observed TCNs have been marked as infected on the server. The matching happens on the users' phones, the server can not infer the number of intersections.

This reveals to the app how many observed TCNs are in the set of patients' TCNs saved on the server. This information is only obtained on the user's device itself, no such information is leaked to the server. The user does not know which contactEventTCN belongs to an infected person and thus we ensure the patient's anonymity. This of course makes it impossible to assign the remaining stored data, such as exposure time period or proximity, to a single direct contact. However, private set intersection cardinality does not prevent the possibility to provide a risk assessment determined on the time period and signal strength of the encounter to the user.

In order to provide such a service, the app can check for an encounter first. Then, the contactEventTCNs are divided into sub categories, for example high exposure, medium exposure, and low exposure. The set intersections can be checked for each category and allow for a risk assessment of the user. It is sufficient to receive  $Enc_{pk_S}(Enc_{pk_U}(TCN_U))$  from the server and do the set intersection with the previously received  $BF(Enc_{pk_S}(TCN_S))$  for this second query step. If there was no encounter, random TCNs are picked from the observed TCNs to simulate the second query step to the server, such that the server does not know whether the users have been in actual contact with an infected person or not. For preventing the server from recognizing the same TCNs, a new key-pair needs to be used every time the mobile device queries the server.

The server requires a minimum number of TCNs to be queried in order to prevent the user querying single TCNs and potentially identifying infected users. If users only have one received contactEventTCN, the list of encountered TCNs is padded with randomly generated TCNs, such that they can still query the server. This increases the chance of a false positive result. We introduce a limit on the query rate, such that the app can only send a limited number of requests to the server at a time in order to prevent brute force attacks. Then users have to wait a certain period of time until they can query the server anew.

The server's public key  $pk_S$  can additionally change for each combined hourly uploaded patient TCN set. This complicates a brute force attack further, because the attacker needs a different bloom filter of their encountered TCNs for each hourly dataset.

Using this approach to private set intersection cardinality might reveal the number of encounterered TCNs to the server. This is not the case if we allow the user to directly download all TCNs of infected people and check for matches on their phone. Using the latter method, the server gets no information whatsover about non-infected app users (except maybe their IP-address), however the user could identify infected people using an attack as described in Section 4.1.

As an update to this protocol the bloom filter can be replaced with a cuckoo filter, which has the benefit of having lower error probabilities for the same size. This is also what is used in [12].

#### 3.7. Second-order contact tracing: tracing contacts of traced contacts

The ContacTUM group is evaluating the efficiency of DCTS together with different intervention strategies. The results are being crosschecked using both deterministic and Monte Carlo based model approaches [6].

The modeling substantiates the following prerequisites of a DCTS. First of all, the DCTS needs a broad acceptance among the population of more than 70% in order to have an impact to control an outbreak. We believe this can only be achieved by a decentralized, secure, and privacy preserving design where the users own their data. Our goal is to contribute to slow down and eventually to stop the spread of the pandemic using the means of contact tracing complying with privacy laws, IT-security standards and the protection of human rights.

Second of all, tracing of people who were in direct contact with a confirmed infectious person might not be sufficient. SARS-CoV-2 can be transmitted pre-symptomatic [15][5] and a significant fraction of cases is asymptomatic [15][16][17]. To illustrate the pre-symptomatic transmission we consider the following case: person A has been infected with SARS-CoV-2. A can spread the virus to person B already up to 2-3 days before symptom onset. B is now a first order contact of A. With a non-negligible likelihood, person B can expose person C to the virus (which had no contact to Person A) before person A develops symptoms. C is thus a first order contact of B and a second order contact of A. Once person A develops symptoms and is positively tested, person B is notified after having already spread the virus to person C. This emphasizes the need for digital contact tracing and the necessity to not only notify Person B promptly, but also person C.

We want to enable first order contact tracing (in the previous example: A's contacts: e.g. B), and additionally second order contact tracing (e.g. all of B's contacts, in our example: C). A user who receives a notification that there has been a contact with an infected person can then contact medical authorities and get the permission to upload their random TCNs to the

server. Another possibility to proof contact with an infected person is using a so called zero-knowledge proof.

A zero-knowledge proof allows person B to proof that the server and B share a secret value without revealing any information aside the fact that they both know the value. In our case, B can prove knowledge of an infected TCN to the server without revealing the infected TCN. This can then authenticate B to upload their TCNs to the server. These TCNs can be marked separately, such that the user can get different notifications, depending if there was a direct confirmed exposure or an indirect exposure.

Tracing second order contacts increases significantly the number of traced potentially infected people. If every direct and indirect contact stayed in quarantine, a huge percentage of the population would be affected. Thus, tracing indirect contacts requires rapid testing of potentially infected people. For example, if person B in the above mentioned example is tested negative, person C does not require to stay in quarantine as the likelihood that person C has been infected by person B is small. Based on the rapid test results, health authorities can then decide who needs to isolate and who can continue with everyday life as usual. This avoids quarantining large fraction of the population during advanced stages of an epidemic.

#### 4. Attack scenarios

We evaluate possible attack scenarios in this section. These attack scenarios are not theoretical. Reports form South Korea [1][2] show that attacks are done against users and that a state adversary is using the data to invade users' privacy. This emphasizes the importance of an approach, which collects minimal data and where such attacks are prevented by design. More attack scenarios will follow in a second draft of this document.

#### 4.1. Reveal identity of infected person

A possible attacker could get the identity of infected people if they can directly access the TCNs of the infected people on the server (see Section 2.5.1). The attacker can install the app on a device and install the device somewhere together with a video camera. The camera records the people passing by and the device records the peoples' advertised TCNs together with the time. After some days, one of the people who passed the device and the camera finds out that they have been infected and uploads their TCNs to the server. The attacker can now download them and compare them with the TCNs on their

device. The app detects a match. Now the attacker can check the matching TCNs and access the time on the database. Then, the attacker checks the video feed at that time and can possibly identify the infected individuals.

Defense: The use of private set intersection cardinality protects further the identity of infected people. The attacker can still query the server multiple times to find out which of their contact TCNs was infected. Thus, a rate of queries needs to be limited to make these attacks more expensive. This type of linkage attack is in general possible with any proximity tracing app, which exchanges TCNs and notifies users. Any tech-savvy user can either use several devices, register their app mulitple times, modify the app and record the identities of other users. With PSI-cardinality and a rate limit, this attack becomes difficult and expensive.

#### 4.2. Rebroadcasting of TCNs

Attackers can use received contact TCNs and rebroadcast them as their own. Thus, people could get notifications of exposure triggered by falsely broadcasted TCNs even though they have not been at risk. In case of an infected attacker, the users would not get any notification, because the wrong TCNs, not the attackers' own TCNs, have been advertised.

Defense: Each TCN is concatenated with the time interval number. This time interval number is valid for ten minutes. If an attacker received a TCN from a neighbouring phone, they could rebroadcast this TCN to other users. In case this TCN is later marked as infected, only users who received this TCN from the attacker within the ten minute time interval will get a notification. The introduction of the time interval number reduces the validity of each TCN and thus puts a limit on this rebroadcasting attack. In the case of an infected attacker, the users would indeed never get notified of their possible exposure, since the attacker uploads their own TCNs. This would be the same if a person had their Bluetooth switched off, refused to upload their TCNs, or if they had not installed the app at all.

#### 4.3. Upload of somebody else's TCNs

An attacker could try to upload somebody else's TCNs in order to mark them as infectious. Defense: When receiving TCNs, the key needed for TCN generation is not transmitted. Thus, if the user is asked to upload their pseudo random TCNs, they need to provide the key they used for generating these TCNs. The server or the medical personels directly generates the TCNs with the keys, such that the TCNs are verified and the attacker cannot simply exchange TCNs. The attacker could of course try to provide fake keys, in which case the uploaded TCNs would not lead to any encounter notification, because the TCNs were never broadcasted.

#### 4.4. Forcing someone else to quarantine by self-reporting

If an attacker wants to force someone to quarantine (e.g. manipulating sport events or annoying a neighbour), they can get into close proximity to this person and then try to self-report themselves as infected.

Defense: The server is not directly accessible for the user. A user can only connect to the server if they have been granted access by medical personnel (by e.g. a TAN or a QR code). Medical personnel only grant access if the user has tested positive for COVID-19. The only case where self reporting is possible, is if the user has been exposed to an infected user, got the notification and can prove to the server with a zero-knowledge proof that they know an infected TCN. This knowledge serves as authorization to the server and allows the user to upload their own keys for TCN generation. These can be marked as second order TCNs and enable second order tracing of contacts as described in Section 3.7.

#### 5. Related work and comparison

We present a summary of current suggested methods and protocols in this section. We also highlight major differences to our approach and where we improve privacy and security aspects. All approaches, except the last one in Section 5.5, are similar to our desing of DCTS. A broader overview of current efforts (including location based approaches) can be found in [18].

#### 5.1. TCN coalition

We present the TCN protocol [19] of the TCN Coalition, which we are also part of, in this section. Smartphones generate periodically changing TCNs and advertise them via Bluetooth. Neighboring devices store observed TCNs. An infected user uploads the generated TCNs to a server together

with an additional memo field where report data can be written. All users then download the list of reported TCNs and check whether they have been exposed. This proposal provides server privacy and receiver privacy, however it does not provide source integrity and is vulnerable to linkage attacks.

The TCN generation uses two report keys, a report authorization key rak, and a report verification key rvk, which are used to compute an initial temporary contact key (TCK):

$$tck_0 \leftarrow H_{tck}(rak),$$
 (3)

$$tck_i \leftarrow H_{tck}(rvk \mid\mid tcki - 1),$$
 (4)

with  $H_{tck}$  as a domain-separated hash function with an output of 256 bit, and  $i \geq 1$ . The TCN is then generated with

$$tcn_i \leftarrow H_{tcn}(le_{u16}(i) || tck_i),$$
 (5)

with  $H_{\text{ten}}$  as a domain-separated hash function with and output of 128 bit. In this scenario, everyone who knows rvk and  $tck_i$  can generate all subsequent  $tcn_i$ .

In case of infection a user can generate a report for the period of j1 to j2:

$$report \leftarrow rvk \mid |tck_{j1-1}| \mid le_{u16}(j1) \mid |le_{u16}(j2)| \mid memo,$$
 (6)

with memo as byte string (2-257 bytes). The memo field can contain any messages, for example self-reported symptoms. Then the user produces a signature sig (using rak) for the report and provides  $report \mid\mid sig$  to the backend. Users can then verify source integrity by checking the signature sig over report using the patient's rvk.

The rak needs to be changed frequently in order to protect better against linkage attacks; a maximal report time span of 6 hours or less is suggested. In this approach, each user can access the clear text of the patients' TCNs. This makes this design vulnerable against linkage attacks as described in Section 4 and also against replay attacks, where an attacker re-advertises someone else's TCNs. In our approach, private set intersection cardinality (as suggested in Section 3.6) complicates linkage attacks even further and provides additional protection of the patient's identity and privacy.

#### 5.2. DP-3T

Another decentralized approach is presented in [10] from the DP-3T group. DP-3T presents two approaches, one with lower-cost and another one with increased privacy. We summarize both approaches in the following.

• Low-cost decentralized proximity tracing: Smartphones locally generate ephemeral identifiers EphIDs (corresponds to TCNs in our approach), change them frequently and broadcast them via Bluetooth. Neighbouring smartphones store the observed EphIDs together with duration and coarse time indication. A diagnosed patient gets authorization by health authorities and uploads a representation of their EphIDs. User query the server and get the patients' EphIDs. The smartphone then computes the risk score and in case notifies the user.

The secret key  $SK_t$  used for EphID generation is rotated every day with

$$SK_t = H(SK_{t-1}), (7)$$

with H as a cryptographic hash function. The EphIDs are generated with  $SK_t$  at the beginning of each day t:

$$EphID_1 = ||...||EphID_n = PRG(PRF(SK_t, broadcastKey)),$$
 (8)

using a pseudo-random function PRF (e.g. HMAC-SHA256), a fixed public string broadcastKey, and a stream cipher PRG. Each EphID is then broadcasted for one minute.

When infected, the backend collects the patients'  $SK_t$  and t and provides the data to users. Each smartphone then reconstructs the EphIDs of infected users and checks whether the user has been exposed. This check is limited to a single day, in oder to increase efficiency for lookups and also to limit relay attacks (attacker redistributes captured EphIds). The smartphone then determines the user's risk score and notifies the user in case the score exceeds a threshold.

This approach also offers various additional functions, e.g., storing the country a user has visited to ensure interoperability between countries. Also, the user can opt-in to share data with epidemiologists to support research. Location data or precise timing information will not be shared. The fact that the user receives a list of all the patients' EphIDs makes this approach vulnerable e.g., against linkage attacks, where patient's EphIDs could be linked to the patient's identity.

• Unlinkable decentralized proximity tracing: A second design provides better privacy properties, however it requires the users to download larger volumes of data. The patients' EphIDs are not revealed to the users, instead the EphIDs on the backend are hashed and stored in a Cuckoo filter. This also allows infected users to not upload their data for sensitive locations or times. The general approach remains the same. Smartphones generate and broadcast EphIDs. The EphIDs are generated for each epoch broadcasted time period i:

$$EphID_i = TRUNCATE128(H(seed_i)),$$
 (9)

with H as a cryptographic hash function truncated to 128 bit (TRUN-CATE128).

Neighbouring smartphones observe the EphID and store it as H(EphID||i), with H as a crpytographic hash function. The proximity, duration of encounter and a coarse time indication (e.g. day) is stored as well.

When diagnosed, patients upload  $(i, seed_i)$  and can also choose for which epochs they want to reveal their EphIDs. The backend then computes

$$H(TRUNCATE128(H(seed_i))||i)$$
 (10)

and inserts the result into a Cuckoo filter. The filter is then sent to all users. The users' smartphones then applies the Cuckoo filter to their stored observed H(EphIDs||i) and can then determine whether the user has been in contact. The risk score and notification remain the same as in the previous low-cost approach.

This design also offers the possibility to opt-in to share data with epidemiologists to support research. Location data or precise timing information will not be shared.

This design offers better protection of the infected users' identities. However, it requires the download of more data compared to the first low cost approach. Still, the user has the cuckoo filter of all the patients' EphIDs locally on their phone. A tech-savvy attacker can also determine which specific entries of their observed EphIDs belong to infected users, e.g. by applying the Cuckoo filter to each entry individually and checking for overlaps. Our approach using private set intersection cardinality presented in Section 3.6 provides additional protection of the users' identities.

An approach to protect from short-term and remote eavesdropping is also presented in [10]. They propose the use of Secret Sharing, where each EphID is spread across n beacons. Another user needs to receive at least k shares in order to properly reconstruct the advertised EphID. Thus an attacker would need to be close to the user for a certain period of time in order to receive k shares of the EphID.

#### 5.3. Apple & Google

Apple 's and Google's protocol is presented for example in [8, 20, 21, 22]. Each phone generates a Temporary Exposure Key (TEK) valid for 24 hours. The key generation uses a cryptographic random number generator. With the TEK the phone generates a Rolling Proximity Identifier Key (RPIK). The Rolling Proximity Identifiers (RPI) are then derived with the RPIK. For this, each device calculates an interval number (ENIN):

$$ENIN(timestamp) \leftarrow \frac{timestamp}{60 \cdot 10},$$
 (11)

which provides a number for each ten minute time window. In this protocol, the interval number depends on when the key was first generated. Each key is valid for 24 hours, corresponding to 144 time intervals. We define i as the number of ten minutes intervals since key generation:

$$i \leftarrow \frac{ENIN(timeAtKeyGeneration)}{144} \cdot 144.$$
 (12)

The RPI for a time j where the identifier is calculated (Unix Epoch Time) is calculated with:

$$RPI_{i,j} \leftarrow AES_{128}(RPIK_i, PaddedData_j).$$
 (13)

The PaddedData is a sequence of 16 bytes:

- PaddedData<sub>j</sub>[0..5] = UTF8("EN-RPI")
- PaddedData<sub>j</sub>[12..15] = ENIN<sub>j</sub>

They also offer the possibility to encrypt additional metadata along with the RPI. This metadata can then only be encrypted if the broadcasting has been infected and revealed their TEK.

A user that was infected and tests positive uploads their TEKs and the ENIN i where the key validity started to a server. This upload can only be allowed by an official public health authority. The server distributes the keys and distributes them to the users. Each user then derives the infected person's RPI with the TEK and i. Afterwards, they match each of the infected RPIs with the encounteres identifiers. They allow for a two hour tolerance between when the RPI was supposed to be broadcasted and the actual scan time. If the exposure succeeds a threshold (based on exposure time and proximity), the user receives a notification.

In the current design, users have no direct access to the encountered RPI and the infected RPI. Only a user with root access to the phone could possibly access this information and perform a linkage attack. Rebroadcasting other users' RPIs (if accessible with root access) would be possible within two hours time. This provides better protection than allowing attackers to directly access the patients RPIs and the encountered RPIs. Nonetheless, for effectively containing epidemic spread second order contact tracing (see Section 3.7) needs to be introduced. Only then an infection chain can actually be interrupted.

#### 5.4. Epione

In [23] a decentralized approach is presented, which is also exchanging TCN via Bluetooth. In case of infection, the patient uploads their seed with which the advertised TCNs were computed to a server. There, the patient's TCNs are regenerated. They include private set intersection cardinality based on Diffie-Hellmann private set intersection as means to avoid linkage attacks, similar to our proposed solution in Section 3.6. However, to actually stop the spread of SARS-CoV-2, second order tracing needs to be realized as well (see Section 3.7).

#### 5.5. ROBERT

ROBERT[24] (ROBust and privacy-presERving proxmity Tracing) is the protocol suggested by Pan-European Privacy-Preserving Proximity Tracing (PEPP-PT). It is the only centralized protocol that we summarize in this paper. In this approach, the server keeps a record in a database for each registered app belonging to each user. For user A, this record comprises

amongst other data a permanent identifier  $ID_A$ , which is assigned for each registered app only known to the server, a shared key  $K_A$ , and a list of exposed epochs.

With ROBERT, the TCNs are generated by the server and sent to the app. The ephemeral Bluetooth identifier for A  $EBID_{A,i}$  for epoch i are generated as:

$$EBID_{A,i} = ENC(K_S, i|ID_A), \tag{14}$$

with  $K_S$  as a server key stored by the server, and ENC as a block-cipher with 64-bit block size. Additional to the EBID, each user also adds an encrypted country code ECC and the time the message M is broadcasted:  $M_{A,i} = [ECC_{A,i}|time_A]$ . The advertised data D consists of

$$D_A = [M_{A,i}|\text{MAC}_{A,i}], \tag{15}$$

with MAC as an HMAC-SHA256 $(K_{A,c_1}|M_{A,i})$  where  $c_1$  is the prefix "01".

Upon receiving  $D_A$ , another app B retrieves  $time_A$  from  $D_A$  and obtains a timestamp  $time_{A,B}$ . The app then verifies that

$$|time_A - TRUNC_{16}(time_{A,B})| < \delta, \tag{16}$$

with  $\delta$  as time tolerance (e.g. some seconds). If this is correct, the app stores  $(D_A, time_{A,B})$  in its proximity list.

If a user is infected, they can upload their proximity list for the time period where they have been infected to a server [25, 24]. The server verifies the uploaded data and checks whether a user is at risk to have been infected. It calculates a "risk score" depending on how long and how close a user has been with another infected person. User query status requests from the server regularly and get thus notified if their risk score exceeds a threshold. In this centralized approach, both server and user know whether they have had been in contact with an infected person.

The tool is designed to work for different countries. If a server collects data with an country code from another country, it forwards the data to the respective server.

The server can link back the temporary identifiers to the permanent unique identifier linked to each user. The deanonymization of each user and also tracing users over time is thus trivial [26]. The users' contacts and social graphs are revealed to the server and an attacker with access to the server can exploit this sensitive information. Several other attacks are possible, such as linkability of contacts. A detailed security analysis can be found

for example in [27], and [28]. They conclude that this approach reveals many opportunities for exploitation and systematic misuse.

#### 6. Data protection assessment<sup>1</sup>

This section covers legal aspects, in particular the regulations in accordance with data protection law<sup>2</sup>. Insofar as the use of the DCTS app involves the processing of personal data, it must be compliant with the strict requirements of the GDPR. This applies regardless of whether the app is operated by a public authority (at federal or state level) or a private institution. Essentially, the following questions arise:

#### 6.1. Applicability of GDPR

The GDPR only applies to the processing of personal data, Art. 1 Sec. 1 GDPR. Conversely, the GDPR does not apply to purely factual or anonymous data. Art. 4 Sec. 1 GDPR defines personal data as "any information relating to an identified or identifiable natural person ('data subject'); an identifiable natural person is one who can be identified, directly or indirectly, in particular by reference to an identifier such as a name, an identification number, location data, an online identifier or to one or more factors specific to the physical, physiological, genetic, mental, economic, cultural or social identity of that natural person".

It follows that the key threshold for determining whether data should be considered as personal data is not identification but rather identifiability of a specific natural person. Recital 26 GDPR stipulates that "[p]ersonal data which have undergone pseudonymisation, which could be attributed to a natural person by the use of additional information should be considered to be information on an identifiable natural person. [...] The principles of data protection should therefore not apply to anonymous information, namely information which does not relate to an identified or identifiable natural person or to personal data rendered anonymous in such a manner that the data subject is not or no longer identifiable. This Regulation does not therefore

<sup>&</sup>lt;sup>1</sup>Disclaimer: This assessment is preliminary and requires further elaboration and coordination on individual points.

<sup>&</sup>lt;sup>2</sup>It should be noted that apart from the strictly legal perspective, ethical and social implications will also have to be observed in the design of any digital contact tracing system.

concern the processing of such anonymous information, including for statistical or research purposes.".

Against this background, there is a strong indication that the GDPR would be applicable to the DCTS app. It cannot be ruled out that individual pieces of information in the processing chain will be personally identifiable by the use of additional information. This applies both to the advertised TCNs (which could be attributed to a natural person by the use of the respective keys), the keys themselves, the attribute "tested positive" as well as the determination of the "contact". In addition, IP addresses<sup>3</sup> as well as mac addresses<sup>4</sup> are typically considered as information on an identifiable natural person. This personal data will be processed, i.e. stored, uploaded and matched, at various stages during the operation of the DCTS app.<sup>5</sup>

Conclusion: Personal data are processed and the GDPR is applicable.

#### 6.2. Lawfulness of data processing

Pursuant to Article 6 GDPR, any processing of personal data requires an explicit authorisation. Art. 6 GDPR provides a whole range of possible justifications: from the consent of the data subject (i.e. the affected person) to a specific statutory regulation or a balancing of interests test. To the extent that health data are concerned (as would be the case with the attribute "tested positive"), even stricter requirements must be met under Art. 9 GDPR. However, in parallel with 6 Sec. 1 Subsec. a. GDPR, Art. 9 Sec. 2 Subsec. a. GDPR provides a justification if the effective consent of all those affected is obtained.

As laid out above in Section 2, the DCTS app is conceived to function on a voluntary basis. This means that there should neither be a statutory obligation to use the app nor an automated implementation of the app on all end devices. In fact, the voluntary nature is a crucial factor for achiev-

<sup>&</sup>lt;sup>3</sup>As online identifiers, see Art. 4 Lit. 1 GDPR, Recital 30 GDPR.

<sup>&</sup>lt;sup>4</sup>As device identifiers, see Düsseldorfer Kreis, Orientierungshilfe zu den Datenschutzanforderungen an App-Entwickler und App-Anbieter, 16 June 2014, p. 5, available at https://www.lda.bayern.de/media/oh\_apps.pdf; p. 8, https://ec.europa.eu/justice/article-29/documentation/opinion-recommendation/files/2013/wp202\_en.pdf.

<sup>&</sup>lt;sup>5</sup>In addition, the transmission of personal data within the framework of the Bluetooth connection may also occur, see https://www.zdnet.com/article/bluetooth-vulnerability-can-be-exploited-to-track-and-id-iphone-smartwatch-microsoft-tablet-users/.

ing widespread acceptance and trust among the population for any digital contact tracing system.

This means that, in principle, the DCTS app's processing of personal data may be justified through formal consent of each and every individual app user pursuant to 6 Sec. 1 Subsec. a. GDPR, Art. 9 Sec. 2 Subsec. a. GDPR. However, it should be born in mind that the declaration consent must meet certain requirements. These are set out in Art. 7 GDPR (general conditions) and additionally in Art. 8 GDPR (particular conditions as regards minors) and Art. 12 GDPR (transparency conditions). These provisions in particular stipulate that

- the declaration of consent must be explicit ("opt-in" in the context of the installation of the app on the smartphone);
- the declaration of consent must be free of any kind of compulsion (despite the urgency, no psychological pressure must be created, which leaves the individual hardly any real choice);
- sufficient, very comprehensible information is provided in an easy language that is appropriate for the addressee, based on which the addressee can form their decision ("informed consent"). This requirement is not at all trivial because, on the one hand, precise information must be provided about the purpose, means and all processing steps and circumstances, and, on the other hand, the addressee must not be overburdened.

Conclusion: If the requirements laid out above (and a few formalities not explicitly mentioned here<sup>6</sup>) are complied with, the DCTS app's processing of personal data may be justified under the GDPR.

#### 6.3. Further requirements under GDPR

In addition, a whole range of procedural precautions must be observed in the process of developing the DCTS app. These include in particular

 $<sup>^6\</sup>mathrm{Cf.}$ in detail Heckmann/Paschke, in: Ehmann/Selmayr, GDPR, 2nd ed. 2019, Art. 7 marginal no. 1 ff.

- fulfilling certain information obligations (Art. 13 ff. GDPR), in particular with regard to the rights of data subjects, such as the right to information, the right to revoke consent, the right to deletion, the right to correction (e.g. when a "false-positive" test result is entered into the system);
- ensuring data protection through technology design and data protectionfriendly default settings (Art. 25 GDPR);
- ensuring IT security (Art. 32 GDPR);
- providing proper information in case of data breach (Art. 33 GDPR);
- carry out a data protection impact assessment (Art. 35 GDPR);
- and several mores.<sup>7</sup>

Conclusion: None of these requirements stand in the way of developing the DCTS app, but need to be incorporated from the outset of the design process to guarantee a compliant and thus sustainable use.

#### 6.4. Principle of proportionality

In principle, the processing of personal data constitutes an encroachment on the fundamental right to informational self-determination. Even if this invasion can be justified (in this case: by consent, Art. 6 Sec. 1 Subsec. a. GDPR, Art. 9 Sec. 2 Subsec. a. GDPR), it is nonetheless subject to the principle of proportionality. This means that a legitimate purpose must be pursued through the use of the DCTS app and that the means used must be suitable, necessary and appropriate for achieving the purpose. The principle of proportionality must equally be observed in the case of "voluntary" (i.e. consented) app use, especially since the boundaries between voluntariness

<sup>&</sup>lt;sup>7</sup>See also https://www.ccc.de/de/updates/2020/contact-tracing-requirement.

and compulsion become blurred in the case "urgent recommendations" on the part of the federal government (and state governments).

The purpose of this app is identifying chains of contacts to contribute to slowing down the spread of the virus ("flatten the curve") in order to avoid overburdening the healthcare system while easing exit and contact restrictions. In this way, a balance between health protection and restrictions on fundamental rights should be achieved. At present, we live under considerable restrictions on our fundamental rights (freedom of occupation, property, freedom of assembly, freedom of movement, freedom of religion, etc.)<sup>8</sup> The app is intended to help to reduce these restrictions, but at the same time provide sufficient health protection. This is undoubtedly a legitimate, and from a fundamental rights point of view, even welcome purpose.

The means used is a warning and protection system based on a disclosure of the fact of positively tested contacts, in order to give the persons affected the opportunity to take protective measures for themselves and third parties. In principle, this means is suitable to fulfil the purpose. Because of the voluntary nature of the system, it is currently unclear whether the DCTS app will ultimately be successful. From a constitutional point of view, the principle of proportionality is only violated if a proposed means is "utterly unsuitable" (according to the Federal Constitutional Court in its settled case law). Since it cannot be ruled out that the DCTS app will fulfil its purpose, it currently meets the suitability threshold.

The next step is to assess whether the concrete setup of the DCTS app is necessary to achieve its purpose. This would not be the case if there were milder means that would be equally suitable to fulfill the purpose. Such a milder means is not immediately apparent: Continuing the lockdown would make the app unnecessary, but would prolong the considerable restrictions on other fundamental rights and is therefore not a preferable alternative. Relaxing the current contact and exit restrictions without installing a digital

<sup>&</sup>lt;sup>8</sup>In several recent decisions, the German Constitutional Court has made clear that under the current pandemic the scale will typically tilt in favor of the protection of public health when balancing the competing protected legal interests, see BVerfG, 7 April 2020, 1 BvR 755/20; BVerfG, 10 April 2020, 1 BvQ 28/20; slightly more in favor of the freedom of assembly BVerfG, 15 April 2020, 1 BvR 828/20.

<sup>&</sup>lt;sup>9</sup>There seems to be widespread consensus that processing location and/or movement data is not necessary to fulfill the purpose of digital contact tracing systems, i.e. identifying chains of contacts to contribute to slowing down the virus.

contact tracing system seems equally risky, because it is to be feared that people are not sufficiently sensitive to necessary self-restrictions.

However, in terms of necessity, there may be a crucial distinction between the two fundamental approaches to digital contact tracing, i.e. centralized and decentralized data reconciliation:

- The decentralized approach (as chosen in our proposed DCTS app) could be viewed as a milder remedy compared to the centralized approach. This is because with central data reconciliation, all advertised TCNs would regularly be uploaded and stored together on the authentication server, at least for a short time. Thus, the risk of re-identification of affected persons may be greater. This central server would create a special attack vector, which raises questions of IT security.
- In the same vein, the decentralized approach seems more in line with the aforementioned principle of data minimization (Art. 5 Sec. 1 Subsec. c. GDPR) which is, in essence, a materialization of the principle of proportionality. In the decentralized approach, only the positive cases are stored on the central server, while the actual data reconciliation takes place on the app on the end device. From the perspective of an app user, this aspect could increase the willingness to participate in a digital contact tracing system.
- Although there are currently no plans combine the use of the DCTS app with compulsory protective measures, such as home quarantine or testing, some people may fear that the fact that they have tested positive could become known to third parties. In the decentralized approach, this fact would only be visible on the smartphone of the person concerned, i.e. it would be "in their hands". From a necessity point of view, this could also speak in favour of the decentralized variant.
- Achieving widespread acceptance and trust among the population is the key factor for any digital contact tracing systems's success. Only if the potential users trust in the app's privacy architecture, they will actually use and follow the app in their daily lives. Against this background, it is crucial to obtain the endorsement of trustworthy institutions like the

data protection agencies. In their letter to the European Commission of 14 April 2020, the European Data Protection Board<sup>10</sup> has made clear that "[i]n any case, the EDPB wants to underline that the decentralised solution is more in line with the minimisation principle."<sup>11</sup>

Conclusion: Assuming that centralized and decentralized approaches to designing a digital contact tracing system are equally suitable to contribute to slowing down the spread of the virus, there are good arguments that a decentralized approach (as chosen in the present case with the DCTS app) is the preferable approach both from a proportionality and data minimization point of view.

#### 7. Conclusion

We present an improved decentralized, privacy preserving approach of a digital contact tracing service. We protect the users' identities and their personal data and focus on privacy and IT-security concerns. We incorporate legal principles and requirements, such as the GDPR or the Council of Europe's Convention 108, into the very design of our solution.

In the decentralized approach, each infected user has the choice to contribute to fighting the pandemic and provide their advertised random IDs. This information concerns the user themselves and nothing can be inferred about other people. The worst case scenario of a potential security breach is the identification of infected users.

In the centralized approach, each infected user can upload their observed IDs. This information is not only concerning the infected user who is revealing their social graph. This information concerns also every person the infected user has met in the past two/three weeks, as at least parts of their

<sup>&</sup>lt;sup>10</sup>The European Data Protection Board (EDPB) is an independent European body, which contributes to the consistent application of data protection rules throughout the European Union, and promotes cooperation between the EU's data protection authorities. The EDPB is composed of representatives of the national data protection authorities, and the European Data Protection Supervisor (EDPS). For further information see https://edpb.europa.eu/about-edpb/about-edpb\_en.

<sup>&</sup>lt;sup>11</sup>See EDPB, 14 April 2020, p. 3, available at https://edpb.europa.eu/sites/edpb/files/files/file1/edpbletterecadvisecodivappguidance\_final.pdf.

social graphs are revealed as well. The worst case scenario of a potential security breach now spans an entirely different magnitude. A variety of information can be obtained from a social graph with severe consequences for the individual. Social graphs of people can lead to identification of members belonging to groups of minorities (religious or otherwise) or even uncovering and endangering e.g., journalistic sources, whistle-blowers or political activists. They might reveal educational and social status, political circles and opinions, religious believes, and further sensitive information about people.

The tracing of infectious contacts, digital or not, is an epidemiological tool that works effectively only if coupled with the ability to test potentially infected people quickly. Besides, the impact of tracking on epidemic containment depends on many factors that can also change over time. For this reason, the appropriate use of contact tracing must be permanently monitored and optimized through the use of proper epidemiological models.

We improve existing concepts through the use of private set intersection which provides better privacy for the infected users. Additionally we show a way to trace second order contacts in a decentralized system while protecting the privacy of the user. This approach also prevents attackers from uploading contacts without prior contact to an infected person.

#### List of authors

#### ContacTUM Consortium:

K. Holzapfel\*<sup>2</sup>, M. Karl<sup>†2,6</sup>, L. Lotz<sup>‡2</sup>, G. Carle<sup>1</sup>, C. Djeffal<sup>3</sup>, C. Fruck<sup>2</sup> C. Haack<sup>2</sup>, D. Heckmann<sup>4</sup>, P.H. Kindt<sup>5</sup>, M. Köppl<sup>1</sup>, P. Krause<sup>2</sup>, S. Lolian<sup>6</sup> L. Marx<sup>4</sup>, S. Meighen-Berger<sup>2</sup>, B. Neumair<sup>2</sup>, M. Neumair<sup>2</sup>, J. Pollmann<sup>2</sup>, T. Pollmann<sup>2</sup>, E. Resconi<sup>2</sup>, S. Schönert<sup>2</sup>, A. Turcati<sup>2</sup>, C. Wiesinger<sup>2</sup>, G. Zattera<sup>2</sup>.

<sup>&</sup>lt;sup>1</sup> Technical University of Munich, Department of Informatics, Boltzmannstr.

<sup>3,</sup> D-85748 Garching bei München, Germany;

<sup>&</sup>lt;sup>2</sup> Technical University of Munich, Department of Physics, James-Frank-Str.

<sup>1,</sup> D-85748 Garching bei München, Germany;

<sup>\*</sup>kilian.holzapfel@tum.de

<sup>†</sup>martina.karl@tum.de

<sup>&</sup>lt;sup>‡</sup>linus.lotz@tum.de

- <sup>3</sup> Technical University of Munich, TUM School of Governance, Munich Center for Technology in Society, Arcisstr. 21, D-80333 Munich;
- <sup>4</sup> Technical University of Munich, TUM School of Governance Department of Informatics, Chair of Law and Security in Digital Transformation
- <sup>5</sup> Technical University of Munich, Department of Electrical and Computer Engineering, Chair of Real-Time Computer Systems
- <sup>6</sup> Max Planck Institut für Physik, Föhringer Ring 6, 80805 München, Germany

#### ITO Consortium:

C. Allan, E. Barco, K. Bitterschulte, J. Buchwald, C. Fischer, J. Gampe, M. Häcker, J. Islami, J. Pollmann, A. Pomplun, S. Preisner, N. Quast, C. Romberg, C. Steinlehner, T. Ziehm

#### References

- [1] South korea is reporting intimate details of covid-19 cases: has it helped?, https://www.nature.com/articles/d41586-020-00740-y (2020).
- [2] 'more scary than coronavirus': South korea's health alerts expose private lives, https://www.theguardian.com/world/2020/mar/06/morescary-than-coronavirus-south-koreas-health-alerts-expose-private-lives (2020).
- [3] S. Lv, J. Ye, S. Yin, X. Cheng, C. Feng, X. Liu, R. Li, Z. Li, Z. Liu, L. Zhou, Unbalanced private set intersection cardinality protocol with low communication cost, Future Generation Computer Systems 102 (2020) 1054 1061. doi:https://doi.org/10.1016/j.future.2019.09.022. URL http://www.sciencedirect.com/science/article/pii/S0167739X19316413
- [4] S. Ma, J. Zhang, M. Zeng, Q. Yun, W. Guo, Y. Zheng, S. Zhao, M. H. Wang, Z. Yang, Epidemiological parameters of coronavirus disease 2019: a pooled analysis of publicly reported individual data of 1155 cases from seven countries, medRxiv (2020). arXiv:https://www.medrxiv.org/content/early/2020/03/24/2020.03.21.20040329.full.pdf, doi: 10.1101/2020.03.21.20040329.

- URL https://www.medrxiv.org/content/early/2020/03/24/2020.03.21.20040329
- [5] C. Rothe, M. Schunk, P. Sothmann, G. Bretzel, G. Froeschl, C. Wallrauch, T. Zimmer, V. Thiel, C. Janke, W. Guggemos, M. Seilmaier, C. Drosten, P. Vollmar, K. Zwirglmaier, S. Zange, R. Wölfel, M. Hoelscher, Transmission of 2019-NCOV infection from an asymptomatic contact in Germany, New England Journal of Medicine 382 (10) (2020) 970-971. doi:10.1056/NEJMc2001468.
- [6] ContacTUM consortium, Digital contact tracing and its impact on the sars-cov-2 pandemics, that, work in progress (2020).
- [7] P. H. Kindt, T. Chakraborty, S. Chakraborty, How reliable is smartphone-based electronic contact tracing for covid-19? (2020). arXiv:2005.05625.
- [8] Apple, Google (2020). [link].
  URL https://covid19-static.cdn-apple.com/applications/covid19/current/static/contact-tracing/pdf/ContactTracing-CryptographySpecification.pdf
- [9] Zetetic LLC, Sqlcipher (2015).
  URL https://www.zetetic.net/sqlcipher/
- [10] The DP-3T Project, Decentralized privacy-preserving proximity tracing, https://github.com/DP-3T/documents/raw/master/DP3T% 20White%20Paper.pdf (2020).
- [11] R. Dingledine, N. Mathewson, P. Syverson, Tor: The second-generation onion router, Tech. rep., Naval Research Lab Washington DC (2004).
- [12] D. Kales, C. Rechberger, T. Schneider, M. Senker, C. Weinert, Mobile private contact discovery at scale, in: 28th USENIX Security Symposium (USENIX Security 19), USENIX Association, Santa Clara, CA, 2019, pp. 1447–1464.
  - URL https://www.usenix.org/conference/usenixsecurity19/presentation/kales

- [13] S. Pohlig, M. Hellman, An improved algorithm for computing logarithms over gf(p) and its cryptographic significance (corresp.), IEEE Transactions on Information Theory 24 (1) (1978) 106–110.
- [14] A. Shamir, R. L. Rivest, L. M. Adleman, Mental poker, in: The Mathematical Gardner, Springer US, 1981, pp. 37-43. doi:10.1007/978-1-4684-6686-7\_5.
   URL https://doi.org/10.1007/978-1-4684-6686-7\_5
- [15] K. Mizumoto, K. Kagaya, A. Zarebski, G. Chowell, Estimating the Asymptomatic Proportion of 2019 Novel Coronavirus onboard the Princess Cruises Ship, 2020, Euro surveillance: European communicable disease bulletin 25 (10) (2020). doi:10.1101/2020.02.20. 20025866.
- [16] V. M. Corman, H. F. Rabenau, O. Adams, D. Oberle, M. B. Funk, B. Keller-Stanislawski, J. Timm, C. Drosten, S. Ciesek, SARS-CoV-2 asymptomatic and symptomatic patients and risk for transfusion transmission, medRxiv (2020). doi:10.1101/2020.03.29.20039529.
- [17] H. Nishiura, T. Kobayashi, T. Miyama, A. Suzuki, S. Jung, K. Hayashi, R. Kinoshita, Y. Yang, B. Yuan, A. R. Akhmetzhanov, N. M. Linton, Estimation of the asymptomatic ratio of novel coronavirus infections (covid-19), medRxiv (2020). arXiv:https://www.medrxiv.org/content/early/2020/02/17/2020.02.03.20020248.full.pdf, doi: 10.1101/2020.02.03.20020248. URL https://www.medrxiv.org/content/early/2020/02/17/2020.02.03.20020248
- [18] Unified research on privacy-preserving contact tracing and exposure notification, https://bit.ly/virustrackertracker (2020).
- [19] TCN Coalition, Tcn protocol, https://github.com/TCNCoalition/TCN (2020).
- [20] Apple, Google (2020). [link].

  URL https://covid19-static.cdn-apple.com/applications/
  covid19/current/static/contact-tracing/pdf/
  ExposureNotification-FrameworkDocumentationv1.2.pdf

- [21] Apple, Google (2020). [link].

  URL https://www.blog.google/documents/69/Exposure\_
  Notification\_-\_Cryptography\_Specification\_v1.2.1.pdf
- [22] Apple, Google (2020). [link].

  URL https://www.blog.google/documents/68/Android\_Exposure\_
  Notification\_API\_documentation\_v1.2.pdf
- [23] N. Trieu, K. Shehata, P. Saxena, R. Shokri, D. Song, Epione: Lightweight contact tracing with strong privacy, https://sunblaze-ucb.github.io/privacy/papers/epione.pdf (2020).
- [24] PRIVATICS team, Fraunhofer AISEC, Robert: Robust and privacy-preserving proximity tracing, https://github.com/pepp-pt/pepp-pt-documentation/blob/master/10-data-protection/ROBERT-specification-EN-v1\_0.pdf (2020).
- [25] Overview of sample mobile application, https://github.com/pepp-pt/pepp-pt-documentation/blob/master/01-smartphone-app/PEPP-PT-sample-app.pdf (2020).
- [26] C. Kuhn, M. Beck, T. Strufe, Covid notions: Towards formal definitions and documented understanding of privacy goals and claimed protection in proximity-tracing services (2020). arXiv:2004.07723.
- [27] The DP-3T Project, Pepp-pt data protection architechture security and privacy analysis, https://github.com/DP-3T/documents/blob/master/Security%20analysis/PEPP-PT\_%20Data%20Protection%20Architechture%20-%20Security%20and%20privacy%20analysis.pdf (2020).
- [28] The DP-3T Project, Robert security and privacy analysis, https://github.com/DP-3T/documents/blob/master/Security%20analysis/ROBERT%20-%20Security%20and%20privacy%20analysis.pdf (2020).